




## **DIRECTIONS:**


To create mini books for your students, print out the book double-sided and on the short edge, place the pages in order, fold in half, and staple. Choose paper that is sturdy but easy for students to write and draw on.

To make their own "Where Am I?" mini book, have students write their name on the cover. Then have them write their name in each blank and draw a picture of themselves in each object.



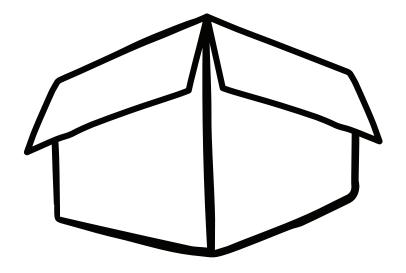


\_\_\_\_\_ is in the box.





\_ is in the mud.






\_\_\_\_\_ is in the bag.







is in the basket.





\_\_\_\_\_ is in the sink.

